



TMR6403

3 Channels TMR Magnetic Pattern Recognition Sensor

General Description

The TMR6403 is a type of 3 channels magnetic pattern recognition sensor with high sensitivity, high signal-to-noise ratio performance, it is used for detecting paper bills, bank notes and security documents with magnetic anti-counterfeiting consists. TMR6403 covers wide detection area provides a low cost solution for scanning multi-currencies. The TMR6403 consists of high sensitivity TMR magneto-resistance sensor, high-quality magnet and durable metal case.

Features and Benefits

- High sensitivity and excellent gap performances
- Output voltage is independent of scanning speed
- Differential output, high CMRR performance
- 10mm x 3ch detection width
- Downsizing appearance
- Simple structure for low cost solutions

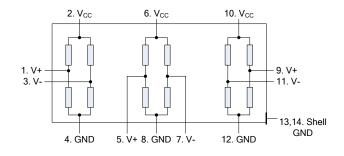
Applications

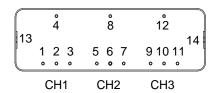
- Bill counter and validator
- Bill sorter
- Magnetic ink document reader
- Automatic vending machines and validator modules



TMR6403

Pin Configuration





Block Diagram

Bottom View

Pin No.	Symbol	Description		
1, 5, 9	V+	Positive output of each channel		
2, 6, 10	V _{CC}	Power supply of each channel		
3, 7, 11	V-	Negative output of each channel		
4, 8, 12	GND	Ground of each channel		
13, 14	Shell GND	Shell ground, connected to shielding ground		

Absolute Maximum Ratings

Parameter	Symbol	Rating	Unit	
Maximum Supply Voltage	Vcc	5.5	V	
Operating Temperature	TA	-20 ~ 65	°C	
Storage Temperature	T _{stg}	-30 ~ 85	°C	
Operating Humidity	HMD	10 ~ 90 (no dew)	%RH	
ESD (HBM)	Vнвм	2000	V	

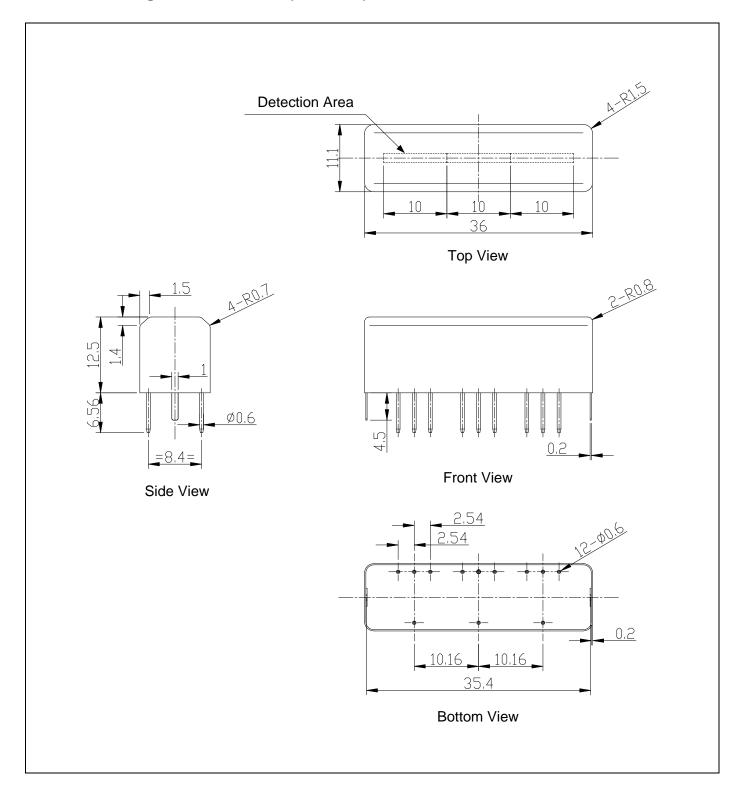
Electrical Property (Vcc=5V, Ta=25°C)

Parameter	Symbol	Conditions	Min	Тур	Max	Unit
Sensitivity	S ⁽¹⁾			TBD		V
Resistance	R	No external magnetic field	0.5		3	kOhm
Output Offset Voltage	Voffset			2.5		V
Noise	V _{nw} (2)			50		μVpp
Surface Magnetic Field	В	On sensing surface(S pole)		800		G
Detecting Width	W			10		mm
Number of Channels	С			3		
Resolution	Т			0.475		mm

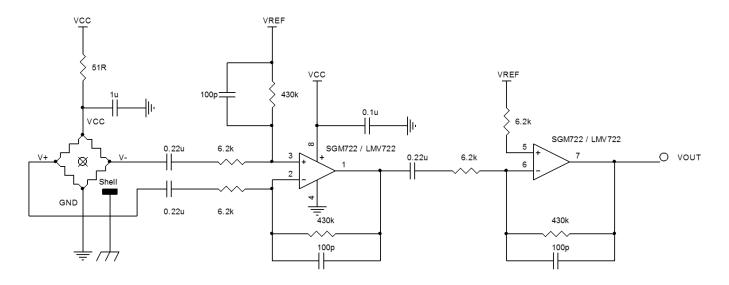
Notes:

- (1) According to the MultiDimension sensitivity measurement.
- (2) The amplifier's gain is 80dB@1kHz, no external magnetic field applied, measure the peak-to-peak voltage Vpp, then Vnw = Vpp/10000.

Outline Drawing and Dimensions (Unit: mm)



Recommended Application Circuit



Notes:

Shell GND pin should be connected to the shielding ground.







American Electronic Components Inc.

1101 Lafayette Street, Elkhart, Indiana 46516, United States of America. Web: www.aecsensors.com Email: sales@aecsensors.com Toll: 888 847 6552, Tel: +1 574 293 8013

The information provided herein by MultiDimension Technology Co., Ltd. (hereinafter MultiDimension) is believed to be accurate and reliable. Publication neither conveys nor implies any license under patent or other industrial or intellectual property rights. MultiDimension reserves the right to make changes to product specifications for the purpose of improving product quality, reliability, and functionality. MultiDimension does not assume any liability arising out of the application and use of its products. MultiDimension's customers using or selling this product for use in appliances, devices, or systems where malfunction can reasonably be expected to result in personal injury do so at their own risk and agree to fully indemnify MultiDimension for any damages resulting from such applications.